


HIGH PROFILE



Collaboration with MVRDV, the High Profile series is a range of luminaries inspired by leftover aluminum profiles. The design takes a critical look at the manufacturing process, finding both opportunity and beauty in residual elements that would normally be cast aside.

The industrial look is softened by giving the profiles a colour dip; the series comes in pink, white, turquoise and random, adding MVRDV's well-known use of expressive colours to Delta Light's typical colour range.

Specification	PC	w			
Installation Method:	4" J-Box				
Adjustability:	Fixed				
Rating:	IP20				
Weight	35.5 lbs	5.5 lbs			
Power					
High Profile PC	8 x T45 - E26 Medium base Led filament lamp, max8W				

High Profile PC	8 x T45 - E26 Medium base Led filament lamp, max8W
High Profile W	2 x T45 - E26 Medium base Led filament lamp, max8W

Listing

ETL certified to US and Canadian safety standards.

Warranty 5-year limited warranty.

Ordering ALL BOXES MUST BE FILLED IN TO CORRECTLY ORDER

Example: HPPC-E-PRWINC-T

		-	-		-
Luminaire	Size	Power*	Installation	Application	Finish
HP High Profile	PC Pendant, 5' cable, 5 suspension points	E E26	PRW Round white coverplate for 4" junction box PSW Square white cover plate for 4" junction box	INC 120V Line voltage 120V Lamp not included	T Turquoise P Pink W Raw White
	W Wall Mounted	E E26	NA No optional accessory; utlizing 1/2" EMT install		R Random

Related Products

SOIREE








Finish Options

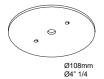
HIGH PROFILE W E26



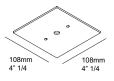
Installation Options

PR - COVERPLATE R 104

PS - COVERPLATE S 103







WHITE Requires 4" junction box

